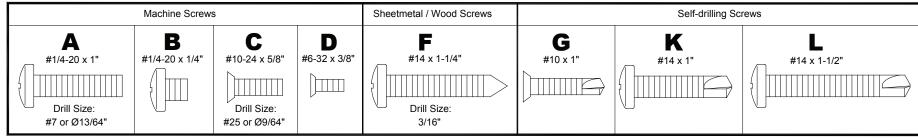
QUICK INSTALL GUIDE USING PLASTIC TEMPLATE AND MOUNTING PLATE VALUESERIES®

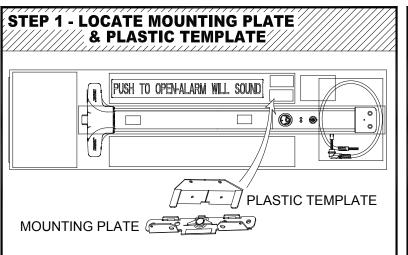




1. See installation instructions for detailed installation, operation and electrical options (including glass door applications).

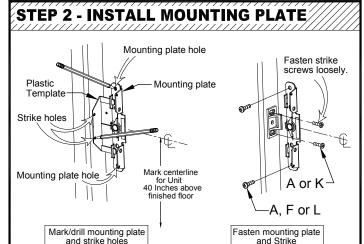
NOTES:

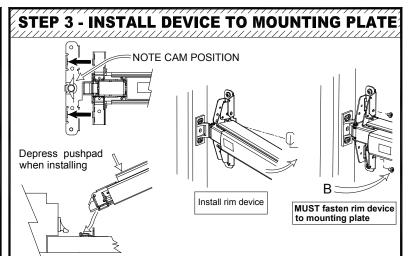
- 2. Refer to outside trim instructions.
- 3. Hurricane models refer to installation booklet for special requirements.
- 4. Optional sex bolt kit: p/n SN1-X.
- 5. Optional wood door screw kit: p/n 103991.



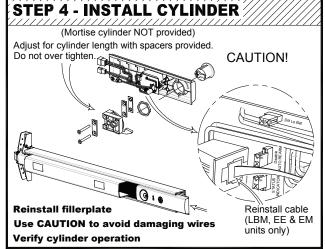
— Plastic Template

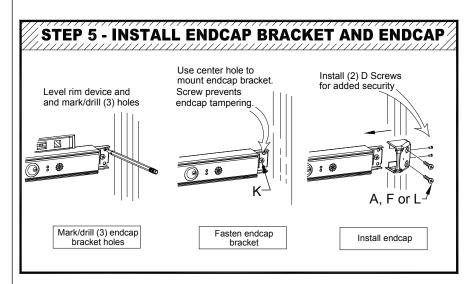
Mounting plate

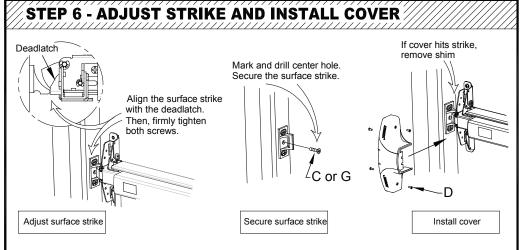


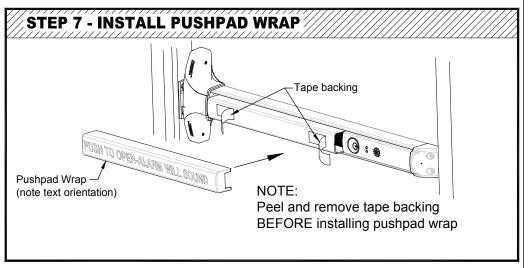












101316 10-25-10(YELLOW SHEET)